
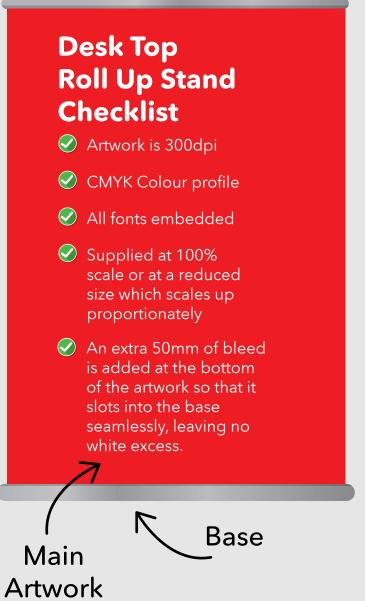

Desktop Roll Ups Stands

supplying guide for desktop roll ups stands







An extra 50mm of bleed is needed at the bottom of the artwork so that it slots into the base seamlessly, leaving no white excess.

Your main artwork should stay within the printable area, with any colours/backgrounds bleeding down into the excess 150mm.

Need more help?

We have a range of templates for you to choose from! You can find them at the bottom of each product page.